Dialogic.

Dialogic® HMP Interface Boards

Half-Length, Standard-Height PCI Express Format

The Dialogic® HMP Interface Boards (DNI Boards) that are available in half-length, standard-height PCI Express format provide a native PSTN interface to Dialogic® PowerMedia™ Host Media Processing (HMP) Software. These half-size DNI Boards can be used in place of full-size PCI Express format DNI Boards of equivalent density in applications using PowerMedia HMP without programming changes. DNI boards are compatible with the Dialogic® DSI SS7 Protocol Stacks, allowing combining HMP media on the host, with SS7 signaling on board.

DNI Boards enable efficient VoIP gateway functionality to be built into PowerMedia HMP telephony applications. They also break the traditional DSP-based media span paradigm by providing a digital network interface ready for use with virtually any configuration of host-based media resources, which complement the base gateway capability.



Products Discussed in This Datasheet PCI Express Half Length, Standard Height Boards

- Dialogic® DNI2410TEPE2HMP Digital Network Interface Board
- Dialogic® DNI1210TEPE2HMP Digital Network Interface Board
- Dialogic® DNI610TEPE2HMP Digital Network Interface Board
- Dialogic® DNI310TEPE2HMP Digital Network Interface Board

PowerMedia HMP

Dialogic® PowerMedia™ Host Media Processing Software

Features	Benefits	
Interface to PowerMedia HMP	Allows host-based video, voice, speech, conference, fax, and IP transcoding to be accessible from the PSTN interface; can be configured in a wide range of densities, scalable in individual port increments	
Eight, four, two or one digital network interface(s)	Provides four different densities to support a cost-effective range of solutions	
Software-selectable trunks configure DNI Boards for either T1 or E1	Reduces the total cost of ownership by increasing flexibility, reducing inventory, and simplifying the purchasing process and test effort	
Half length, standard height PCI Express form factor	Permits the use of lower-cost rack-mount servers designed for small footprint peripherals	
Support for a wide range of PSTN protocols including SS7, ISDN and CAS signaling	Allows a choice of PSTN protocols. Allows combined HMP media and signaling, including SS7 in conjunction with the Dialogic® DSI SS7 Protocol Stack	
Dialogic® Global Call Software	Provides a consistent programming interface for call control utilized by boards with Dialogic® DM3 architecture and by PowerMedia HMP	
Host streaming interface	Enables a low-latency, 256-duplex channel interface to host-based media and IP networks	



Half-Length, Standard-Height PCI Express Format

Applications

- Enhanced media gateway
- Converged contact center
- Converged IP-PBX

- IVR and voice portal
- Audio conferencing server
- Messaging
- Enhanced services

- · Switching and call completion
- Prepaid/debit card
- 3G-324M video gateway

Traditional media span products require onboard DSPs to provide media and audio transcoding resources, creating fixed costs and often fixed or limited configurations of media to complement the network interface density. DNI Boards enable the flexibility of host-based media resources (scalable and licensed in single-unit increments) and allow those resources to be used with a network interface, providing developers and system integrators with a high level of configuration flexibility and cost efficiency.

Architectural Flexibility

With PowerMedia HMP, DNI Boards give application providers the ability to support a range of architectural designs. Traditional TDM, converged TDM and IP, or pure IP solutions can be deployed with the flexibility to connect to virtually any network type deployed in an enterprise or service provider environment.

This flexibility can translate into a solution that is ready for IP connectivity initially or a cost-efficient migration later. It is expected that legacy voice networks will remain a hybrid of TDM and VoIP infrastructure for many years to come, both in enterprise and service provider environments. Solutions developed on PowerMedia HMP and DNI Boards supply a cost-effective way to deliver an architecture that connects to the legacy TDM infrastructure immediately, with a path that provides a software upgrade to VoIP networks as needed. Since media and voice transcoders are delivered via software, field upgrades to VoIP and media expansions can be added to the platform remotely.

Based on the widely deployed DM3 architecture, tailored for host media processing, and controlled via the Dialogic® Global Call API, DNI Boards provide a smooth migration path for existing applications written to Dialogic® System Release Software. Applications utilizing PowerMedia HMP and the Global Call API can easily migrate to a current PowerMedia HMP release, and add native support for the T1/E1 interfaces via the same API.

Application-Specific Boards

DNI Boards are suited for applications requiring IP media gateway functionality since they provide a cost-effective digital network interface to the PSTN, and a streaming interface to host-based resources and IP media streams via a host-based Ethernet NIC. DNI Boards also provide a suitable platform for developing pure IP media gateway white-box solutions, with the competitive benefit of adding HMP media resources and media applications on top of gateway functionality for an enhanced media gateway solution.

Converged contact centers and IP PBXs can take advantage of the core gateway enablement of DNI Boards to connect legacy PSTN endpoints with IP-based agents and IP hard and soft stations. Switching, messaging, IVR, ACD, conferencing, and speech applications can all be supported along with the core gateway functionality available with PowerMedia HMP and related DNI Boards. The cost-efficient combination of DNI Boards and PowerMedia HMP creates a compelling and competitive platform for these applications.

Media servers required to support IVR and messaging applications can be deployed on DNI Boards with the benefit of host-based IP connectivity as part of a converged solution, or as a software upgrade for a system that is initially deployed in a pure TDM environment. Large centralized systems can be deployed and connected to a legacy PBX or the PSTN network via T1/E1 connections, while tying in remote facilities with VoIP access to the media server over a data WAN.

Half-Length, Standard-Height PCI Express Format

Configuration Examples

Media Gateway Architecture

DNI Boards and PowerMedia HMP support the development of cost-effective VoIP media gateway applications residing in a white box server. The ability to scale IP transcoding resources, and to add media resources such as voice, speech, and conferencing, creates a flexible environment for developing enhanced gateway applications between TDM and IP networks.

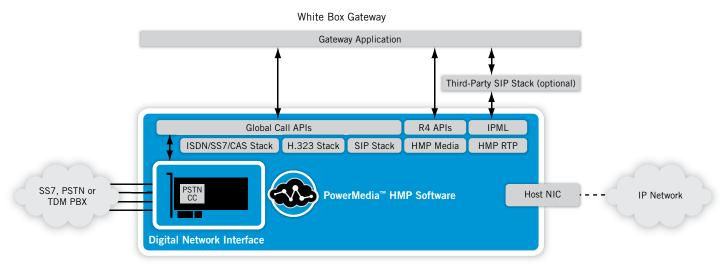


Figure 1. Media Gateway Architecture

Converged IP Contact Center Architecture

DNI Boards and PowerMedia HMP can also combine to provide a platform for converged IP contact center applications. Connected to the PSTN network or PBX via T1/E1 network interfaces and supporting IP agent positions with soft or hard IP station positions, the platform delivers the media components for building IVR, ACD, predictive dialing, messaging, speech, and conferencing on top of a base switching application.

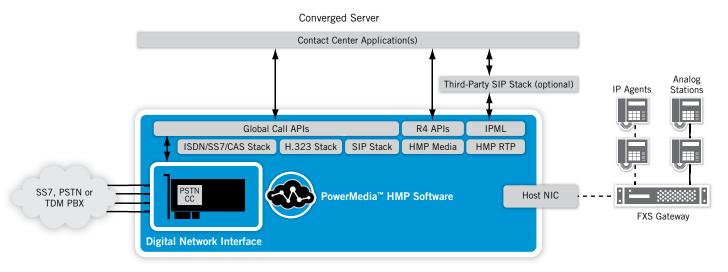


Figure 2. Converged IP Contact Center Architecture

Half-Length, Standard-Height PCI Express Format

Converged Media Server Architecture

DNI Boards and PowerMedia HMP combine to provide a converged media server platform for deploying applications, such as messaging, with both PSTN and IP access. Converged media servers can provide a central and efficient messaging server in existing TDM voice infrastructures by servicing remote locations via an IP network and media gateway.

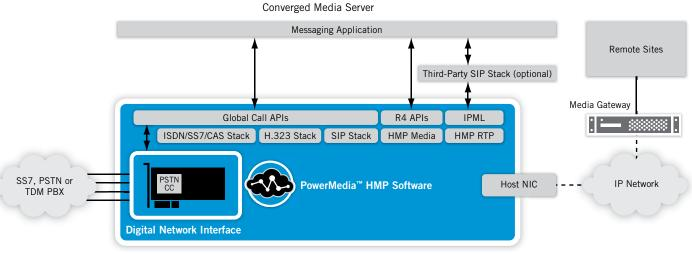


Figure 3. Converged Media Server Architecture

3G-324M Video

Figure 4 provides a view of a 3G-324M implementation using DNI Boards and PowerMedia HMP for Linux. This configuration example supports media as well as SIP call control and can be implemented with Dialogic® DSI Protocol Stacks and Dialogic® DSI SS7 Boards. PowerMedia HMP for Linux runs on a video telephony server, providing play, record, playback, and synchronization used to display video on 3G wireless, IP soft clients, and IP videophones.

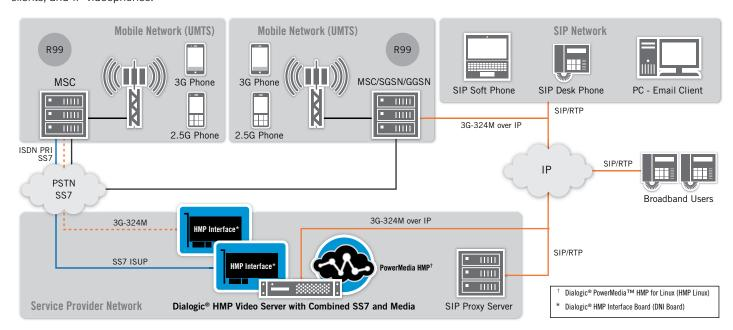


Figure 4. 3G-324M Video with Dialogic® PowerMedia™ HMP for Linux (HMP Linux)

Half-Length, Standard-Height PCI Express Format

Software Support

DNI2410TEPE2HMP, DNI1210TEPE2HMP, DNI610TEPE2HMP and DNI310TEPE2HMP models currently support PowerMedia HMP for Linux and PowerMedia HMP for Windows.

PowerMedia HMP performs media processing tasks on general-purpose servers without using specialized hardware, and provides media services for building flexible, scalable, and cost-effective IP media servers. DNI Boards and PowerMedia HMP can be combined to provide a cost-effective platform for converged TDM-IP applications.

PowerMedia HMP is a communications building-block technology. When installed on a system, the customer's application "sees" a Dialogic® board with DM3 architecture, but all media processing occurs on the host processor. To help customers accelerate their time-to-market and migrate existing applications to IP, PowerMedia HMP also supports two direct APIs: Dialogic® R4 API for media processing and Global Call API for call control.

PowerMedia HMP includes digital network PSTN protocols such as ISDN and CAS, equivalent to those found in Dialogic® System Release Software. The protocols are available for download to the DNI Boards during installation and configuration.

DNI Boards can also be used in conjunction with Dialogic® DSI SS7 Protocol Stacks to support SS7 signaling, either in conjunction with Dialogic® Global Call Software or using the direct DSI message-based interface. Combined media and signaling operation on the same board is currently supported by PowerMedia HMP for Linux and PowerMedia HMP for Windows.

Dialogic® Global Call Software

DNI Boards support Global Call Software, which is a unified call control programming interface and protocol engine that makes it easier to provide worldwide application portability and which can shorten development time by allowing the same API to be used for almost any network protocol.

Global Call Software provides a common signaling interface for network-enabled applications, regardless of the signaling protocol needed to connect to the local telephone network. Global Call Software is the API for unified call control for boards with DM3 architecture and Dialogic® JCT architecture (also called Dialogic® Springware architecture). The signaling interface provided by Global Call Software facilitates the exchange of call control messages between the telephone network and virtually any network-enabled application. Global Call Software lets developers create an application that can work with signaling systems worldwide, regardless of the network to which they are connected.

Global Call Software is field-proven for high-density, network-enabled solutions for voice and data where the supported hardware and signaling technology can vary widely. Rather than requiring the application to handle the low-level details, Global Call Software offers a consistent, high-level interface to the user, handling each country's unique protocol requirements in a way that is transparent to the application, thereby simplifying and expanding global opportunities.

Functional Description

DNI Boards are based on DM3 architecture (mediastream). The architecture consists of a set of core specifications and firmware modules that are implemented on boards with various processors and interfaces, including:

- TDM bus interface (Dialogic® SyncRoute Bus) for clock synchronization with other DNI boards
- One, two, four, or eight software-selectable digital telephony network interface(s)
- Four mixed T1/E1 interfaces (DNI2410TEPE2HMP model only)
- PCI Express bus interface

Half-Length, Standard-Height PCI Express Format

Downloadable Firmware

The hardware for DNI Boards consists of a baseboard with a microprocessor and four or eight DS-1 digital network interfaces.

Telephony signaling protocols are downloaded as firmware to the boards on startup. This downloadable firmware approach enables easy feature upgrade and expansion. Individual firmware components, such as a network interface protocol, are referred to as resources.

Echo Cancellation for Boards

DNI2410TEPE2HMP, DNI1210TEPE2HMP, DNI610TEPE2HMP and DNI310TEPE2HMP models include an ASIC on the baseboard that supports onboard G.168 echo cancellation up to 128 ms tail length. This feature can be enabled or disabled via an API.

Network Interface

DNI Boards have software-selectable trunks that can enable them to be configured as T1 or E1 to increase flexibility, simplify the purchasing process and test effort, and help reduce inventory and the total cost of ownership. The DNI2410TEPE2HMP model can have four mixed T1 and E1 interfaces. DNI2410TEPE2HMP, DNI1210TEPE2HMP, DNI610TEPE2HMP, and DNI310TEPE2HMP models support CEPT Channel Associated Signaling (CAS), Signaling System Number 7 (SS7), and ISDN PRI access for both T1 and E1 networks.

- Configured as a T1 DNI2410TEPE2HMP, DNI1210TEPE2HMP, DNI610TEPE2HMP and DNI310TEPE2HMP models support T1 robbed-bit signaling protocols and are compatible with interface devices that use, or can be set to use, 1.544 MHz clocking and µ-law pulse code modulation (PCM). In addition, configured as a T1, the models also support the clear channel feature, thus providing up to 192 bearer channels when used in this mode; clear channel is normally used in conjunction with the SS7 DSI protocol stack. T1 protocol implementations comply with the North American standard ISDN PRI and the INS-1500 standard used in Japan. In North America and Japan, the ISDN Primary Rate includes 23 voice/data channels (B channels) and one signaling channel (D channel).
- Configured as an E1 DNI2410TEPE2HMP, DNI1210TEPE2HMP, DNI610TEPE2HMP and DNI310TEPE2HMP models support CEPT Channel Associated Signaling (CAS) protocols and are compatible with interface devices that use, or can be set to use, 2.048 MHz clocking and A-law PCM. In addition, configured as an E1, these models also support the clear channel feature, thus providing up to 248 bearer channels when used in this mode; clear channel is normally used in conjunction with the SS7 DSI protocol stack. E1 protocol implementations comply with the E1 ISDN PRI protocols. The E1 ISDN Primary Rate includes 30 voice/data channels (B channels) and two additional channels: one signaling channel (D channel) and one framing channel to handle synchronization.

ISDN PRI features include:

- Non-Facility Associated Signaling (NFAS) Allows a single D channel to control up to 10 PRI trunks, providing significant savings opportunities for ISDN service subscription costs available on NI-2, 4ESS, 5ESS, DMS100, and DMS250
- D channel backup (on NI-2 only) Allows another D channel to take over should the main D channel fail
- Facility, notify, and optional Information Elements (IEs) Allows applications to work with network-specific supplementary services
- **Direct Dialing In (DDI)** Allows an application to route incoming calls by automatically identifying the number the caller dialed. Also known as Dialed Number Identification Service (DNIS)
- Call-by-call service selection Allows an application to select the most efficient bearer channel service, such as a toll-free line or a WATS line, on a call-by-call basis
- User-to-user information Allows an application to send proprietary messages to remote systems during call establishment
- LAP-D Layer 2 access Allows developers to build a customized Layer 3 protocol
- Dynamic setting of protocol timers Allows setting through a configuration file
- Maskable Layer 2 Control Allows an application to toggle between bringing Layer 2 up and down as desired

Half-Length, Standard-Height PCI Express Format

SS7 features include:

- Support for up to 16 SS7 Links Flexible run-time licensing allows the user to provision the appropriate density for the application
- Multiple protocol variants Supports ITU-T, ANSI, China and Japan protocol variants
- Integrated media and signaling on a single board Removes the need for external cross connects or inter-board PCM highways
- Common GlobalCall API for Call Control Allows applications to work in a common manner irrespective of the underlying signaling protocol
- Fully compatible with Dialogic® DSI SS7 Protocol Stack Allows support of call control (ISUP, TUP), in addition to transaction based protocols including SCCP, TCAP, MAP, IS41 and INAP

Current information on the protocols supported by each DNI Board can be found in the Configuration Guides and Release Updates for PowerMedia HMP accessible from http://www.dialogic.com/manuals.

Technical Specifications

Digital interfaces 8, 4, 2, 1 T1/E1

Form factor PCI Express half length, standard height, single-slot width

Dimensions Height: 4.376 in (11.12 cm)

Length (excluding edge connector): 6.6 in (16.76 cm)

Host Interface

Bus Type PCI Express
Link Width 1-lane

Bus Compatibility Two Single-function devices;

Ist device compliant with PCI Express Base Specification Version 1.0a

2nd device compliant with PCI Express Base Specification 1.1

Interrupts Message Signaled Interrupt (MSI)

Host interface memory 24MB

Bus mode Target and DMA master mode operation

Network connectors Four RJ-48C on front bracket

Platforms

Control processor Freescale MPC8314 PowerQUICC II Pro @ 400 MHz

Control processor memory 104 MB DRAM

Echo Cancellation Dialogic® e256 EC Chip

Computer telephony bus Dialogic® SyncRoute cable connector with ability to connect to H.100 bus boards only for clock synchronization

Power Requirements

Configuration	+12 VDC	+3.3 VDC
DNI2410TEPE2HMP	0.33A	1.9A
DNI1210TEPE2HMP	0.25A	1.9A
DNI610TEPE2HMP	0.25A	1.9A
DNI310TFPF2HMP	0.25A	1.9A

Half-Length, Standard-Height PCI Express Format

Cooling Requirements

Operating temperature 0° C to $+50^{\circ}$ C Storage temperature -20° C to $+70^{\circ}$ C

Humidity 8% to 80% noncondensing

Telephone Interface

Clock rate $1.544 \text{ Mb/s} \pm 32 \text{ ppm}$ Level 3.0 V (nominal) Pulse width 323.85 ns (nominal) Line impedance $100 \text{ Ohm} \pm 10\%$

Other electrical characteristics Complies with AT&T TR62411 and ANSI T1.403-1989

Framing SF (D3/D4)

ESF for ISDN

DSX-1 T1

Line coding AMI

AMI with B7 stuffing

B8ZS

CEPT E1

Clock and data recovery Complies with AT&T TR62411 and Telcordia TA-TSY-000170

Jitter tolerance Complies with AT&T TR62411 and ANSI T1.403-1989

Zero code suppression Bell ZCS (Jam bit 7)

GTE ZCS (Jam bit 8)
Digital Data Service ZCS
No zero code suppression

Telephone Interface

Network clock rate 2.048 Mb/s ± 50 ppm Internal clock rate 2.048 Mb/s ± 32 ppm

Level 3.0 V (nominal) for 120 Ohm lines

Pulse width 244 ns (nominal)
Line impedance 120 Ohm, balanced

Other electrical characteristics Complies with ITU-T Rec. G.703
Framing ITU-T G.704-1988 with CRC4

Line coding HDB3

Clock and data recovery Complies with ITU-T Rec. G.823-1988

Jitter tolerance Complies with ITU-T Rec. G.823, G.737, G.739, G.742-1988
Loopback Supports software-selectable local digital loopback

SS7 Interface

Signaling Links Up to 16 links (using a single board or spread across multiple boards)

Signaling Data Link 48, 56 or 64kb/s

Throughput Up to 1,500 MSU/s per board or 3,000 MSU/s per server

Audio Processing Dialogic® PowerMedia™ Host Media Processing Software provides application or program control for audio levels,

automatic gain control, audio digitizing and playback features

Half-Length, Standard-Height PCI Express Format

Approvals, Compliance, and Warranty

Environmental Information http://www.dialogic.com/en/company/environmental-policy.aspx

Country-specific safety and telecom approvals http://www.dialogic.com/declarations
Warranty Information http://www.dialogic.com/warranties

Safety and Telecom Certifications

DNI2410TEPE2HMP can be approved as GEMP or GEMP8.

DNI1210TEPE2HMP, DNI610TEPE2HMP and DNI310TEPE2HMP can be approved as GEMP or GEMP4.

Estimated MTBF Per Telcordia Method I:

DNI2410TEPE2HMP: 336,000 hours DNI1210TEPE2HMP: 343,000 hours DNI610TEPE2HMP: 343,000 hours DNI310TEPE2HMP: 343,000 hours

Ordering Information

Please see the Ordering Information tab for this product

Dialogic_®

www.dialogic.com

 $For a \ list of \ Dialogic \ of fices \ and \ locations, \ please \ visit: \ https://www.dialogic.com/contact.aspx.$

Dialogic and PowerMedia are either registered trademarks or trademarks of Dialogic Corporation and its affiliates or subsidiaries ("Dialogic"). Dialogic's trademarks may be used publicly only with permission from Dialogic. Such permission may only be granted by Dialogic's legal department at 6700 Cote-de-Liesse Road, Suite 100, Borough of Saint-Laurent, Montreal, Quebec, Canada H4T 2B5. The names of actual companies and products mentioned herein are the trademarks of their respective owners.

Dialogic encourages all users of its products to procure all necessary intellectual property licenses required to implement their concepts or applications, which licenses may vary from country to country. None of the information provided in this Datasheet other than what is listed under the section entitled Technical Specifications forms part of the specifications of the product and any benefits specified are not guaranteed. No licenses or warranties of any kind are provided under this datasheet.

Dialogic may make changes to specifications, product descriptions, and plans at any time, without notice.

Copyright © 2015 Dialogic Corporation. $\,$ All rights reserved.

09/15 12680-06

